# TRACKER PACKER

## for Garmin<sup>®</sup> inReach<sup>®</sup> Mini

### Adventure-proof holster secures device to rider.

Off the grid? Stay safer in the backcountry during all your adventures, with help the push of a button away.

- Provides full access to device functions
- 2" redundant hookand-loop attachment straps with non-slip backing
- Rugged, trail-ready materials and hardware
- Foam padding to absorb shock and vibration

for SPOT Gen3®

- Reflective trim for visibility
- Optional arm band included



We donate a portion of every Tracker Packer<sup>™</sup> sale to the Kurt Caselli Foundation! www.kurtcaselli.com

GIANT LOOP<sup>®</sup> giantloopmoto.com



## GO LIGHT. GO FAST. GO FAR.

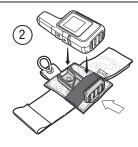




#### See giantloopmoto.com/warranty for complete warranty details.



Remove the webbing loop with a hex wrench included with the Garmin Mini.

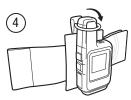


Slide the Garmin Mini Spine Mount Adapter under the webbing strap.



Attach the Garmin Mini Spine Mount Adapter with the LONG bolt included with your device.

It is helpful to fold the Tracker Packer back during this process to expose the bolt hole.



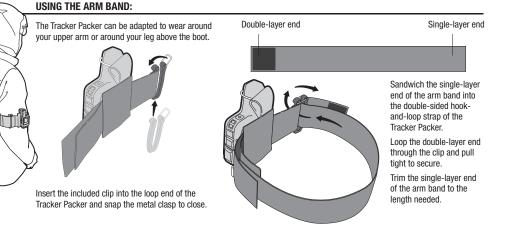
Fit the elastic loop over the antenna.



The Tracker Packer is typically attached to a backpack strap. Tightly sandwich the doublesided hook-and-loop strap around the singlesided strap.



Girth hitch the tether to the Garmin Mini and use it to attach the device to your backpack or apparel.



\* Tracker Packer™ is a Giant Loop® brand name. Garmin™ and inReach® are copyrighted Garmin® brand names.



0419

www.giantloopmoto.com | 888-358-8347 | Bend, Oregon USA GO LIGHT. GO FAST. GO FAR.